NISH

Admission to
Diploma in Teaching Indian Sign
Language

[DTISL]

2025-2026

PROSPECTUS

NATIONAL INSTITUTE OF SPEECH & HEARING

NISH Road, Sreekariyam PO, Trivandrum - 695017, Kerala, India Tel: +91-471-2944666, 2944619, 2944620. Fax: +91-471-306-6699; web: www.nish.ac.in

Admissions Email: admissions@nish.ac.in Admissions Website: http://admissions.nish.ac.in Admissions Helpline: +91-471 2944635

Contents

1.	THE INSTITUTION	3
2.	THE COURSE	3
3.	NUMBER OF SEATS	4
4.	RESERVATION OF SEATS.	4
5.	WHO CAN APPLY?	5
6.	HOW TO APPLY?	5
7.	SCHEDULE OF ADMISSION	5
8.	METHOD OF SELECTION	6
9.	FEE STRUCTURE	6
10.	GENERAL INFORMATION	7
11.	GENERAL CODE OF CONDUCT	8
12.	EVALUATIONS, EXAMINATIONS AND ISSUE OF DIPLOMA	9
13.	REQUIRED DOCUMENTS CHECKLIST	11
14.	ANNEXURE I	12
15.	ANNEXURE II	17

NISH NATIONAL INSTITUTE OF SPEECH & HEARING THIRUVANANTHAPURAM, KERALA, INDIA

1. THE INSTITUTION

1.1. The National Institute of Speech & Hearing (NISH) is an academic institution under the Ministry of Social Justice, Government of Kerala. It was established as a society of the Government of Kerala, registered under the Travancore–Cochin Literary, Scientific and Charitable Societies Registration Act, 1955. NISH has been set up with the primary aim of taking up educational and rehabilitation programs necessary for the integration of individuals with disabilities. NISH conducts courses both for professional preparation and for higher education of people with disabilities.

2. THE COURSE

- 2.1. This prospectus is for the Diploma in Teaching of Indian Sign Language (DITSL). This is a diploma-level course recognized by the Rehabilitation Council of India (RCI), and its main aim is to prepare Deaf teachers to teach ISL in institutions of learning across the country.
- 2.2. This program is designed to prepare future ISL teachers, who will provide leadership in the sign language teaching field. Trainees will be introduced to key theoretical and methodological issues involved in sign language instruction, including language teaching strategies, assessment, and incorporating basic information about Deafness, the Deaf community and Deaf culture into the language curriculum.

2.3. This program focuses on principled approaches to developing and implementing classroom methods and strategies for language teaching. It also looks at linguistic, psychological, and attitudinal factors that influence student-teacher interaction in the classroom. The course briefly examines the most important teaching methodologies that have evolved over the years. Trainees will have opportunities to develop lessons.

- 2.4. Trainees will analyze the integration of history and culture in the ISL teaching curriculum. Language is often taught with cultural and historical anecdotes. The history and culture of the Sign Language communities and Deaf people are very rich and diverse.
- 2.5. The duration of the program will be two academic years. Each year will have 1200 hours, comprising 720 hours of practical and 480 hours of theory, in the first and second years. One academic year is divided into two semesters. The theory hours will also include 60 hours of Employability skills. The total number of courses is 10: six theory courses and four practical courses.
- 2.6. On successful completion of the course, the candidates will be issued a certificate by the examining body nominated by RCI. RCI is the appellate authority for approved courses in the field of rehabilitation in India.

3. NUMBER OF SEATS

The total number of seats for the course is 20.

4. RESERVATION OF SEATS

4.1.Reservation Policy for admission shall be applicable for SC/ST/OBC/PwD/EWS category as per the policy of the concerned State Government/Union Territory. However, preference in admission to RCI approved diploma and certificate level courses to be

extended to parents and siblings of PwDs on the basis of percentage of disability with minimum 50% disability will be awarded 5 marks and minimum 10 marks for 100% disability (Circular F. No: 7-91/RCI/2024 dated 29 February 2024). (Applicable to first blood relation only)

4.2.If any merit category seat remains unfilled in the above categories, the same will go to the general merit.

5. WHO CAN APPLY?

- 5.1.A candidate should have:
 - 1) Certificate of Disability (Deaf)
 - 2) Passed class 10+2 (Senior Secondary) or equivalent with minimum 45% marks. However, relaxation in % of marks at 12th examinations for the reserved categories is to be strictly followed as per the policy of the State/Central Govt.
 - 3)Proficient receptive and productive skills in ISL

6. HOW TO APPLY?

- 6.1. Candidates SHOULD apply online through the RCI website https://rehabcouncil.in/
- 6.2. All applicants should have an email ID and a mobile phone number in which notifications and RCI OTP verification can be received. No paper notifications through postal mail will be sent.
- 6.3 The admission process will be conducted as per RCI guidelines.

7. SCHEDULE OF ADMISSION

7.1. Interview Dates and Commencement of Classes:

S.No:	Description	Dates	
1 First round interview		18th July, 2025	
2	Second round interview	30th July, 2025	
3	Open round admission	8th August, 2025	
4	Commencement of Classes	21st July, 2025	

8. METHOD OF SELECTION

8.1. Admission to DTISL will be on a merit basis. Students satisfying the RCI-prescribed eligibility criteria will be admitted for the academic session 2025-2026. Admission will be denied if there is any falsification in certificates or if the details in the application form do not match the supporting documents.

9. FEE STRUCTURE

- 9.1. Fees are payable at the time of admission in full for the first year. No installment is allowed.
- 9.2. The fee will not be refunded after admission closes.
- 9.3. The students will be able to receive the caution deposit only after two years, even if they discontinue the course in between.
- 9.4. Additionally, the student has to pay the examination fees and enrollment fee as specified by the examining body nominated by RCI.
- 9.5. No fee exemption for reservation candidates (SC/ST/OBC/PWD/EWS)

No.	Fee Item	Amount		
1	Tuition Fee for the first year	10000/-		
2.	Tuition fee for the second year (payable at the start of the 2 nd academic year)			
3	Union Fee	750/-		
4	Union Fee(payable at the start of the 2 nd academic year)	500/-		
5	Caution Deposit (Refundable)	5000/-		
6	Library	1000/-		
7	Graduation Fee	1000/-		
	Total fees payable at the time of admission	17,750/-		
	Total fee	28,250/-		

9.6. Fees will be collected through **SB Collect** (State Bank Collect)

(Please see Annexure I for payment method through SB Collect)

10. GENERAL INFORMATION

- 10.1. Candidates selected after the interview will be informed by email / SMS. No paper notifications will be sent by RCI.
- 10.2. If any information given in the application by the candidate is found to be false on verification at the time of the interview or even at a later stage, the candidate will forfeit his/her claim for admission and continuation in the course.
- 10.3. All candidates admitted to the course must execute an agreement that if he/she happen to discontinue the course at any time after the closure of admission, he/she will pay the complete fee for the course. Fees are not refundable.

11. GENERAL CODE OF CONDUCT

11.1. All the candidates admitted to the course at NISH will abide by the rules and regulations issued from time to time by the Executive Director, NISH.

- 11.2. Ragging in any form is strictly forbidden on the campus. Non-tolerance policy is implemented, and any such case will be reported to the Police immediately.
- 11.3. A policy document is available regarding the prevention of sexual harassment on campus. The Committee for Prevention of Sexual Harassment is in operation on campus to oversee the implementation of the policy. Any complaint will be addressed immediately.
- 11.4. Smoking, consumption of alcohol, and use of illegal drugs in any form are strictly prohibited within the campus. Violators will be dealt with immediately, and appropriate disciplinary action will be taken.
- 11.5. Students are required to keep the buildings and campus clean, and the equipment should be handled with care. Any damages to the building or equipment will be made good, and the cost recovered from the person responsible.
- 11.6. Students cannot enter the classroom or practical after the session has started, nor will they be allowed to leave the session without the permission of the faculty-in-charge.
- 11.7. Every student will be issued an Identity Card, which must be worn around the neck using the tag provided. This is applicable at all times when the student is on campus. If the card is lost or damaged, duplicate cards will be issued on remittance of additional fees.
- 11.8. Students are not allowed to use mobile phones inside the classroom during working hours unless permitted by the teacher.
- 11.9. Leave of absence will be granted only on medical grounds. Such leaves will only be considered for the purpose of granting relaxation of minimum attendance requirements.

12. EVALUATIONS, EXAMINATIONS AND ISSUE OF DIPLOMA

- 12.1. The admitted candidates will be evaluated continuously throughout the academic year. There will be internal assessments and one final examination at the end of each semester. The examination for theory papers shall be conducted in English. The medium of instruction shall be Indian Sign Language (ISL) and English/Malayalam.
- 12.2. Each candidate should obtain a minimum of 40% marks in theory and 50% marks in practical, separately in internal as well as external examinations, for passing in the programme. A higher pass percentage is required in the practical course since DTISL is a skill-based course, and ISL interpreters need to have a high level of skill and competency to be able to interpret a language effectively. The other examination, attendance and rules for completion of the program will follow the National Board of Examination in Rehabilitation's (adjunct body of RCI) Scheme of Examination 2023 for Diploma level programmes.
- 12.3. Minimum 75% attendance in theory and practical is required. Since DTISL is a skill-based course, a high level of attendance in practical classes is required to develop competency in the skills.
- 12.4. The scheme of Examination will be as per the National Board of Examination in RCI or the examining body.
- 12.5. The Examination Body will award a degree in Diploma in Teaching Indian Sign Language (DTISL) recognized by RCI.

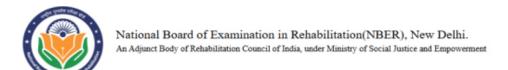
Required Documents Checklist

- 1. 3 Latest colored Photographs
- 2. 10th Marksheet & Certificate(Original + 1 self attested copy)
- 3. 12th Marksheet & Certificate(Original + 1 self attested copy)
- 4. Fees Rs. 17,750/- payable at the time of admission
- 5. Adhar Card(Original + 1 self attested copy)
- 6. Caste Certificate (SC/ST/OBC/EWS/OEC)(Original + 1 self-attested copy)
- 7. UDID card or UDID Enrollment Number, if applicable (Original + 1 self-attested copy)

Note: RCI norms and regulations are applicable

Any other details not specifically covered by the above clauses will be decided by the Executive Director and such decision will be final.

Annexure I





INSTRUCTIONS FOR THE APPLICANT

NBER-ePRAVESH-2025 (Online Counselling for Admissions to various Diploma Courses under National Board of Examination in Rehabilitation(NBER), New Delhi)

National Board of Examination in Rehabilitation (NBER), an adjunct body of Rehabilitation Council of India (RCI), invites online applications from eligible candidates for admission to its various Certificate & Diploma Level Courses in Special Education and Disability Rehabilitation offered by RCI's approved Institutions/University Departments across the country. Online admission to these Courses will be made through Centralised Online e-Counselling on a merit basis only.

Sign Language (DTISL Course): Only for deaf candidates, 10+2 or its equivalent from a recognized Central/State Board of Education with minimum 45% marks aggregate, Certificate of Disability (Deaf), proficient receptive and productive skills in ISL.

- 1) Certificate of Disability(Deaf)
- 2) Passed class 10+2(Senior Secondary)or equivalent with minimum 45% marks
- 3) Proficient receptive and productive skills in ISL

The admission process will be conducted as per RCI guidelines.

The reservation and relaxation for SC/ST/OBC/PWD and other categories shall be as per the rules of the Central Government/ State Government, whichever is applicable.

Parents and siblings of PwDs will be given preference in admission on the basis of the percentage of disability, with a minimum of 5 marks for 50% disability and maximum

10 marks for 100% disability (applicable to the first blood relation only).

Registration Fee: Rs. 500/- (Rupees Five Hundred) only for General, EWS and OBC applicants, Rs. 350/- (Rupees Three hundred fifty) for SC, ST, PwD applicants will be accepted only through the Online mode - Debit / Credit Card/Net Banking/UPI. An amount of ₹54/- will be charged as Bank Charges / Convenience Fee at the time of payment.

The registration fee is non-refundable/non-adjustable.

Particulars	Tentative Timelines		
Registration (including Choice filling) Start date	12-June-2025		
Registration (including Choice filling) End date	12-July-2025		
Merit and Counselling Result Live (1st Round result)	14-July-2025		
Institute Reporting & Admission Start time (1st Round result)	14-July-2025		
Institute Reporting & Admission End time (1st Round result)	20-July-2025		
Counseling Result (1st Round- 2nd Stage)	22-July-2025		
Institute Reporting & Admission Start time (1st Round- 2nd Stage)	22-July-2025		
Institute Reporting & Admission End time (1st Round- 2nd Stage)	24-July-2025		
Choice Filling for 2nd Round Start Time (On Vacant Seats)	25-July-2025		
Choice Filling for 2nd Round End Time	27-July-2025		

Institute Reporting & Admission Start time (2nd Round)	28-July-2025	
Institute Reporting & Admission End time (2nd Round)	30-July-2025	
Open Round Counselling Start time (On Vacant Seats)	23-July-2025	
Open Round Counselling End time	9-August-2025	
Commencement of Classes	21-July-2025	

Course-wise eligibility criteria for admission to diploma-level courses are as under:

S. N o.	Course Code	Course Name	Abbreviatio n	Durat ion (Yrs)	ELIGIBILITY
1	1703	Diploma in Teaching Indian Sign Language	D.T.I.S.L	2	A candidate should have: 1)Certificate of Disability (Deaf) 2)Passed class 10+2(Senior Secondary) or equivalent with minimum 45%marks 3) Proficient receptive and productive skills in ISL The admission process will include: 1) Relevant tests to assess ISL skills and written language skills. 2) Interview

While filling out the application form of NBER-Prayesh-2025

- Only one application shall be considered for registration against one email. Registration of multiple applications against one e-mail ID shall not be accepted.
- Applicants will select the names of five institutes/courses in the order of preference as per his/her choice for admission to that institute.

Admission Process Flow

1. Online Registration & Choice Filling

Candidates seeking admission in Rehabilitation Courses must first complete the Online Registration Process and submit their choice of institute. This process includes the following 6 steps:

Online Registration Steps:

- Step 1: Register with Personal Details
- Step 2: Upload Educational Qualifications
- Step 3: Upload Photograph, Signature, and Relevant Documents
- Step 4: Pay the Registration Fee
- Step 5: Fill in the Choices of Institutes/Courses
- Step 6: Print the Completed Application Form

2. Merit List & Result Declaration

- NBER will prepare and display the Merit List and Seat Allotment Results based on the candidate's category, percentage of marks, and choice filling.
- Results, including the Rank and Allotted Institute/Course, will be available on the candidate's dashboard.

3. Reporting & Admission to the Institute

• Candidates who are allotted a seat must report to the respective Institute/College within the specified timeframe. Failure to take admission within the deadline may result in loss of the allotted seat or lower priority in further counselling rounds.

Important points for online application

Required documents for RCI-Prayesh-2025 Application:

- Before starting to fill out the Online Application, you should keep ready with you the following details & documents:
- Valid Email ID (the email should be valid for at least 1 year)
- Valid Mobile No. (Mobile number should not be registered with DND (Do Not Disturb Service)
- Personal details
- Details of Educational Qualification
- Image of scanned photograph in jpg/jpeg
- Image of scanned signature in jpg/jpeg
- Debit / Credit Card/Net Banking / UPI details for making online payment
- Please ensure that you check your Email Inbox, Junk mail and Spam regularly after registration to get Login Credentials (Registration ID & Password) & proceed with the registration process.
- Fill in the details on the online application form. Since your eligibility will be screened based on the information furnished by you, it is required to exercise sufficient care to correctly furnish the details of your qualification, etc. If some entered information is to be corrected/edited, then click on the edit button, do the necessary corrections and then proceed to Payment.
- Please note that once payment of the application fee is made, you will not be allowed to change/modify any information in the application form. You can view the application details by clicking the button 'View Application' and can take a printout of the same for your record.

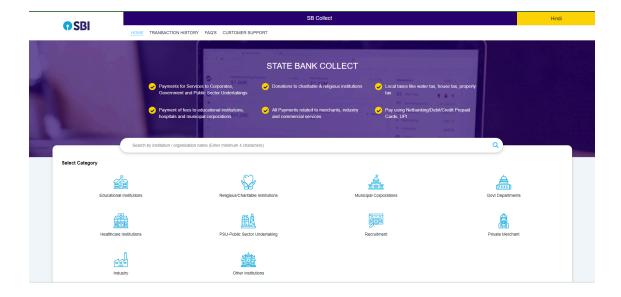
Support Numbers +91 92204 07727 +91 92204 07728, Support Email rehabcouncilindia2025@gmail.com Copyright © ,REHABILITATION COUNCIL OF INDIA

Annexure II

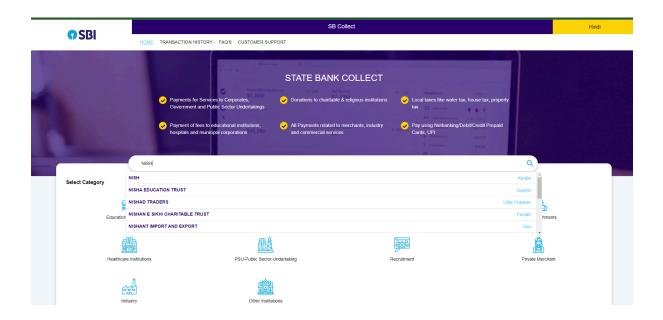
SBI Collect

- 1. **Access SBI Collect Website**: Initiate a web browser session and direct it to the SBI Collect website by entering "SBI Collect" in the address bar, followed by pressing Enter.
- 2. Proceed to the SBI Collect Homepage.
- 3. **Select Category**: From the provided options, choose the appropriate category. As a student of NISH, opt for "Educational Institutions."
- 4. **Enter Institute Name (NISH)**: Input "NISH" into the designated field for the institution's name. From the dropdown menu below, select "Kerala." Subsequently, click on the NISH option displayed to access the payment interface.
- 5. **Choose Payment Category:** Utilize the dropdown menu to select the relevant payment category, aligning with the type of fee to be paid
- 6. **Complete Student Details:** Accurately input personal information. It is imperative to ensure the precision of all provided details to circumvent payment discrepancies.
- 7. **Verify Details:** Prior to proceeding, meticulously review all entered details to guarantee their accuracy, thereby mitigating potential errors during the payment process.
- 8. **Select Payment Method**: From the array of available options, including internet banking, debit card, credit card, UPI, and others, designate the preferred payment method.
- 9. **Confirmation:** Upon successful completion of the payment transaction, acknowledge receipt of a confirmation message or document as conclusive evidence of payment. Retain this confirmation for record-keeping purposes

Step 1

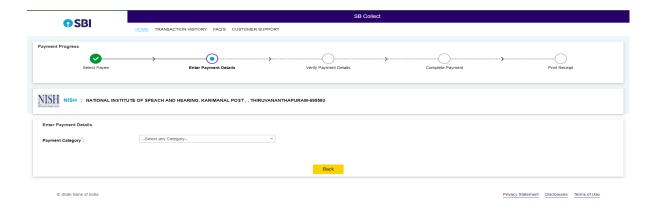


Step 2



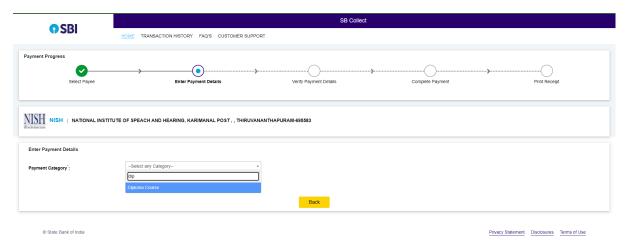
Step 3

• Select the payment category from the drop down.



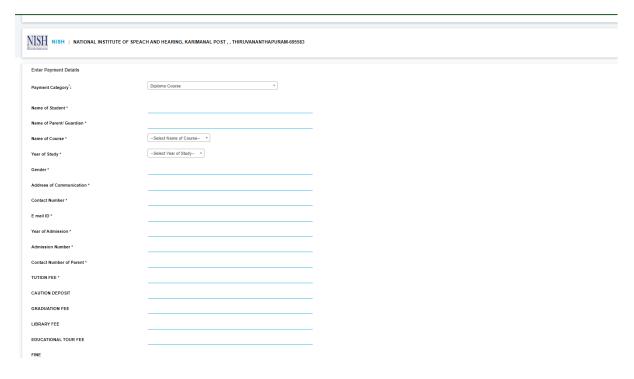
Step 4

• Enter the name of the course

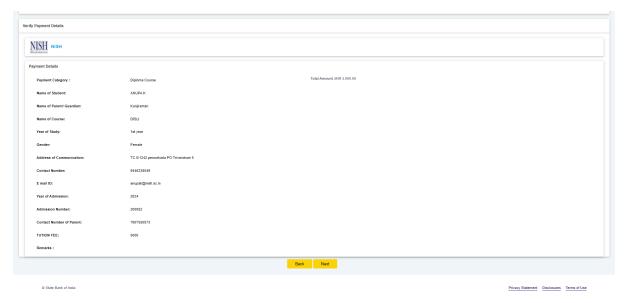


Step 5

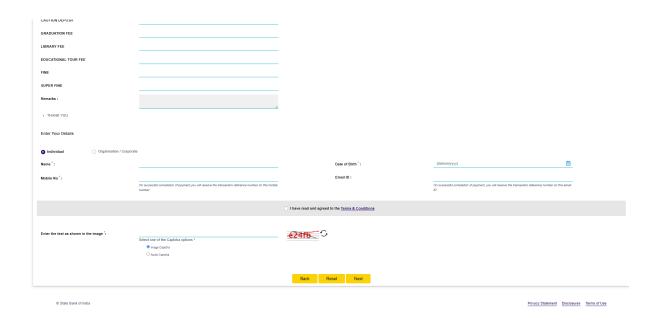
• Enter the details



Step 6



Step 7



Step 8

• Complete the payment process

